Numbers

10 - 19

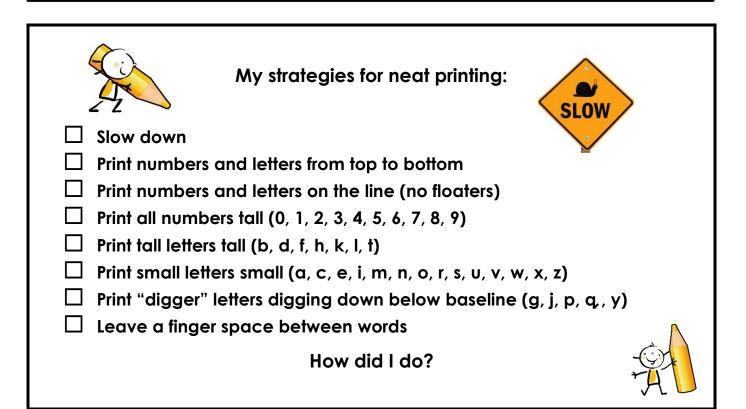


Double Digit Numbers

Printing Like a Pro!

By Ivonne Montgomery, MRSc, OT and Jill Zwicker, PhD, OT (C)
Sunny Hill Health Centre for Children, 2017
Created Using: Educational Fontware, 2012
May be reproduced for instructional purposes.
Worksheets and other supporting materials can be found at:
http://www.childdevelopment.ca/School-Age_Therapy_Practice_Resources.aspx

Key Strategies for Neat Printing of Numbers and Number Words







My strategies for neat printing:



☐ Slow down
\square Print numbers and letters from top to bottom
\square Print numbers and letters on the line (no floaters)
☐ Print all numbers tall (0, 1, 2, 3, 4, 5, 6, 7, 8, 9)
☐ Print tall letters tall (b, d, f, h, k, l, t)
Delat and all latters are all for a latter to the state of the state o

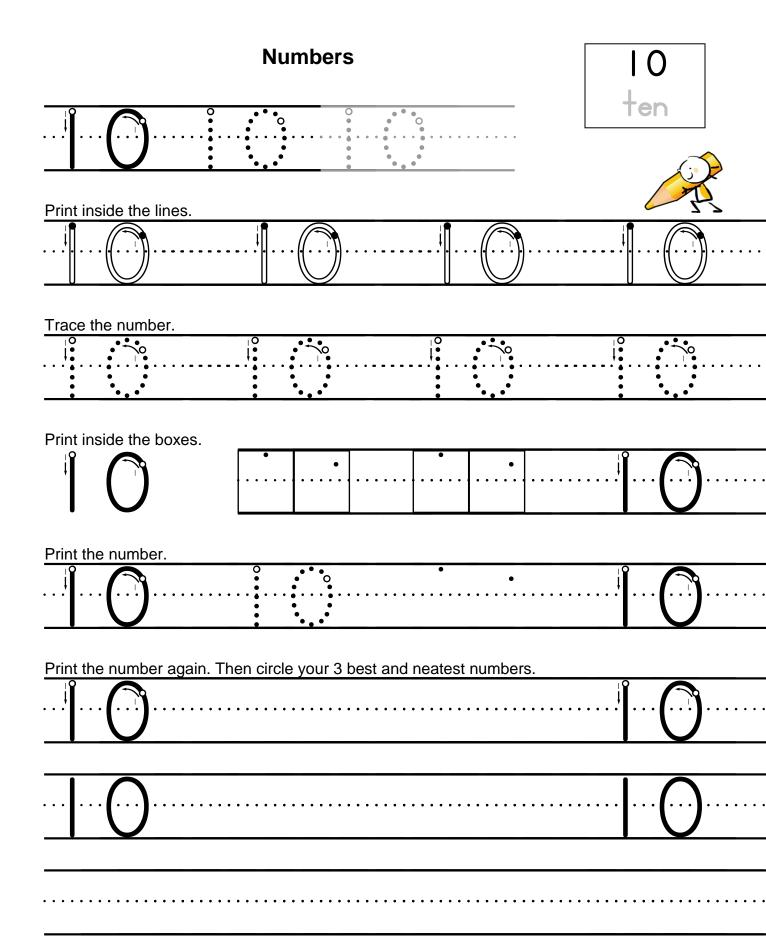
Print small letters small (a, c, e, i, m, n, o, r, s, u, v, w, x, z)

 \square Print "digger" letters digging down below baseline (g, j, p, q, y)


☐ Leave a finger space between words

How did I do?






	Words	ten				
ten	- -		10			
Print inside the lines.						
Trace the word.						
		0,	2 0 - 2			
Print inside the boxes.						
ten	• •	• •	• •			
Print the word.						
len	· • • • • • • • • • • • • • • • • • • •	•	•			
Print the word again. Then cir	cle your 3 best and nea	test words.				
iten	•••••••	• • • • • • • • • • • • • • • • • • • •				
ten	••••••	• • • • • • • • • • • • • • • • • • • •	•••••••			



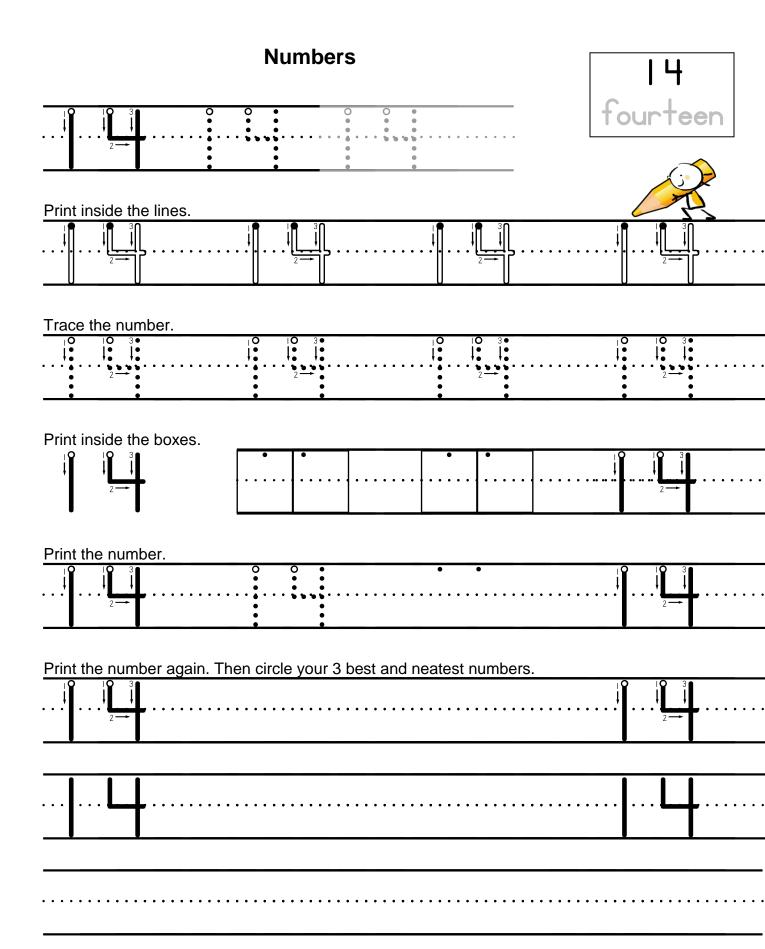
	Words								
	Ω		_			e	leven		
2	even		- -				1 1		
Print i	nside the lines.								
									••••
Trace	the word.								
0 2		0	-_2_2_2_2_2_2_2_2_2\\\\\\		0	0 2	/o	Q	• • • •
Print i	nside the boxes.								
	leven	•	•	• •	•	•	•	•	• • • •
Print t	he word.								
	leven	0 0	o (•	•	• • • • • • • • • • • • • • • • • • • •		••••
Print t	he word again. Then cir	cle your 3 be	est and ne	eatest word	ds.				
	leven			•••••		• • • • •	• • • • • • • • • • • • • • • • • • • •		• • • •
<u>e</u>	leven	• • • • • • • • • • • • • • • • • • • •		•••••	•••••		•••••		• • • •



	twelve
	12
Print inside the lines.	
Trace the word.	
Print inside the boxes.	
	•
Print the word.	
	•
Print the word again. Then circle your 3 best and neatest words.	
twelve	

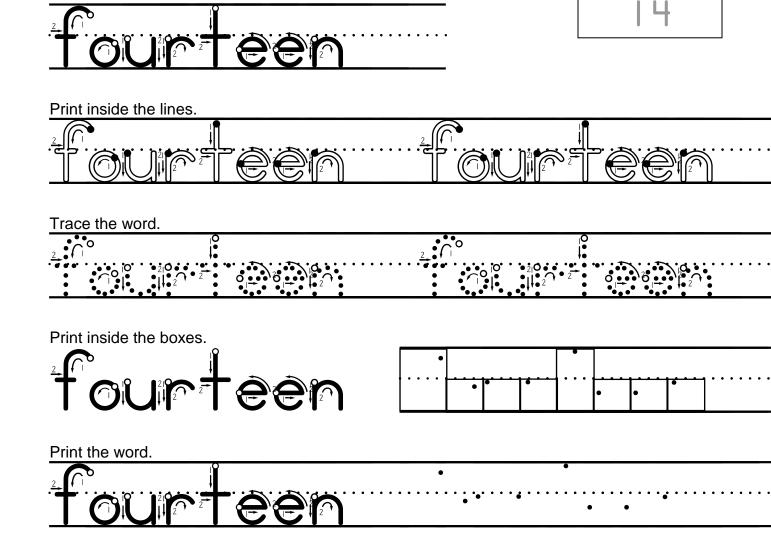
Numbers	13
	thirteen
Print inside the lines.	3
Trace the number.	10 (0
Print inside the boxes.	<u></u>
Print the number.	3
Print the number again. Then circle your 3 best and neatest numbers.	3
<u> </u>	3

	thirteen
	13
Print inside the lines.	
	L Tëën
Trace the word.	
	0 0 2
Print inside the boxes.	• • •
Print the word.	• •
Print the word again. Then circle your 3 best and neatest words.	
Thirteen	




Wor	ds
-----	----

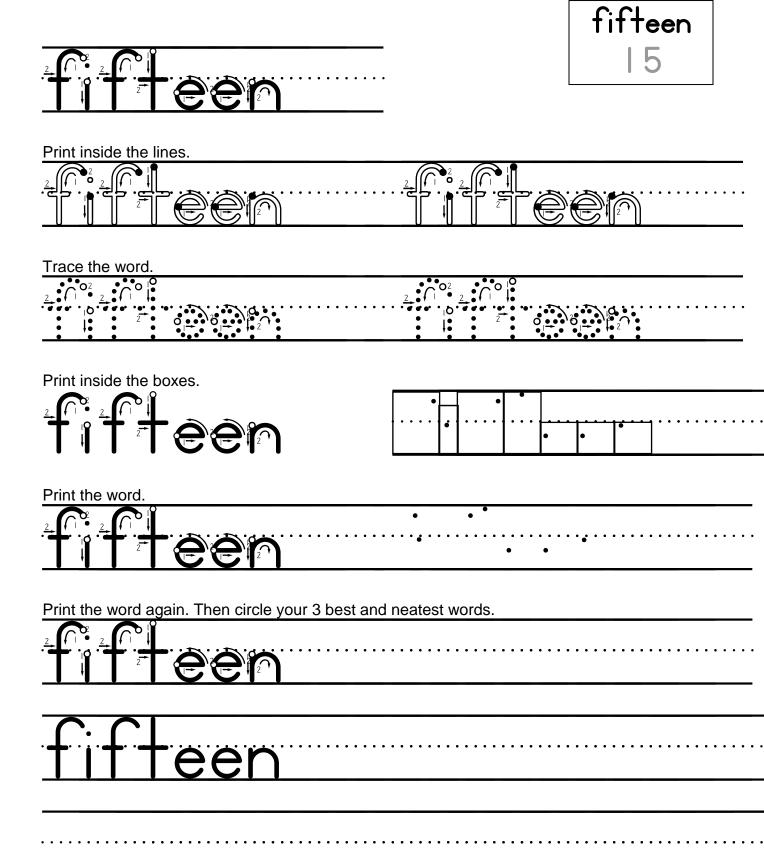
fourteen




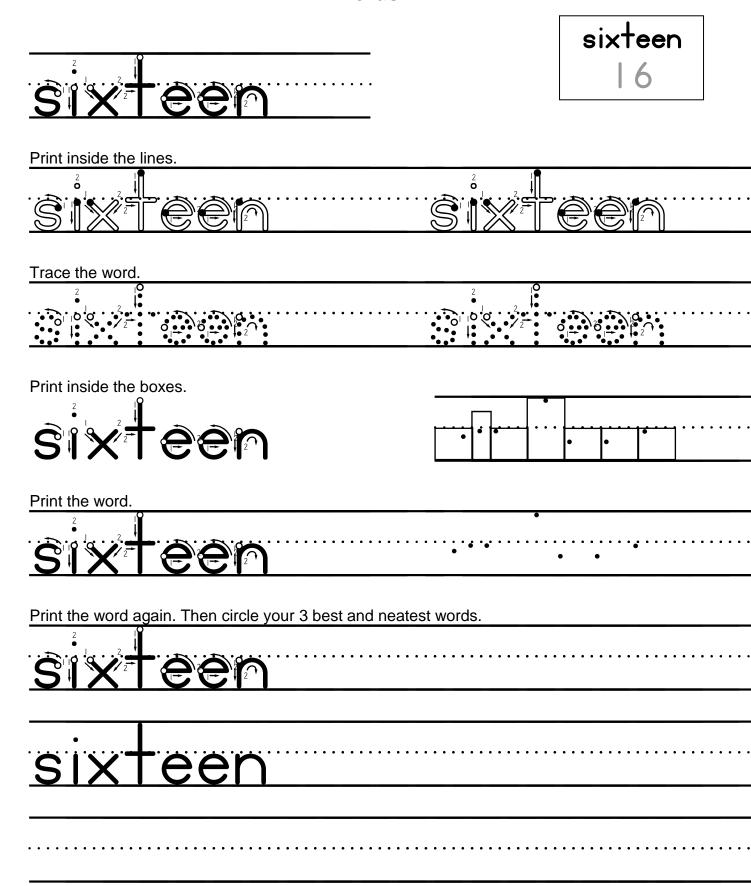
.............


Print the word again. Then circle your 3 best and neatest words.












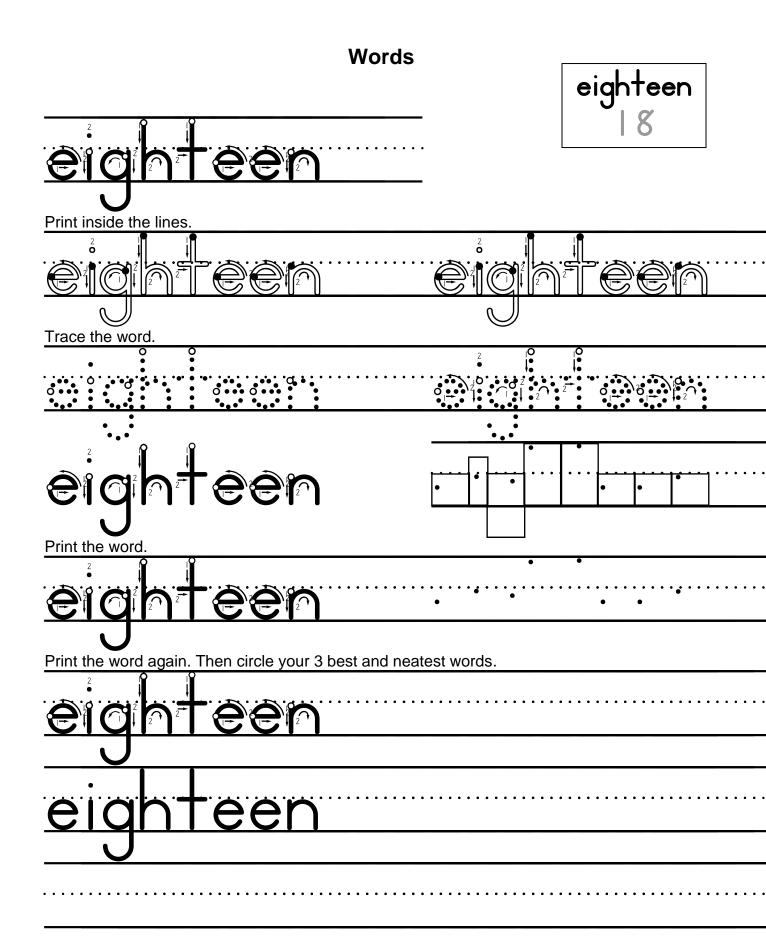
V	Vo	rd	S
---	----	----	---

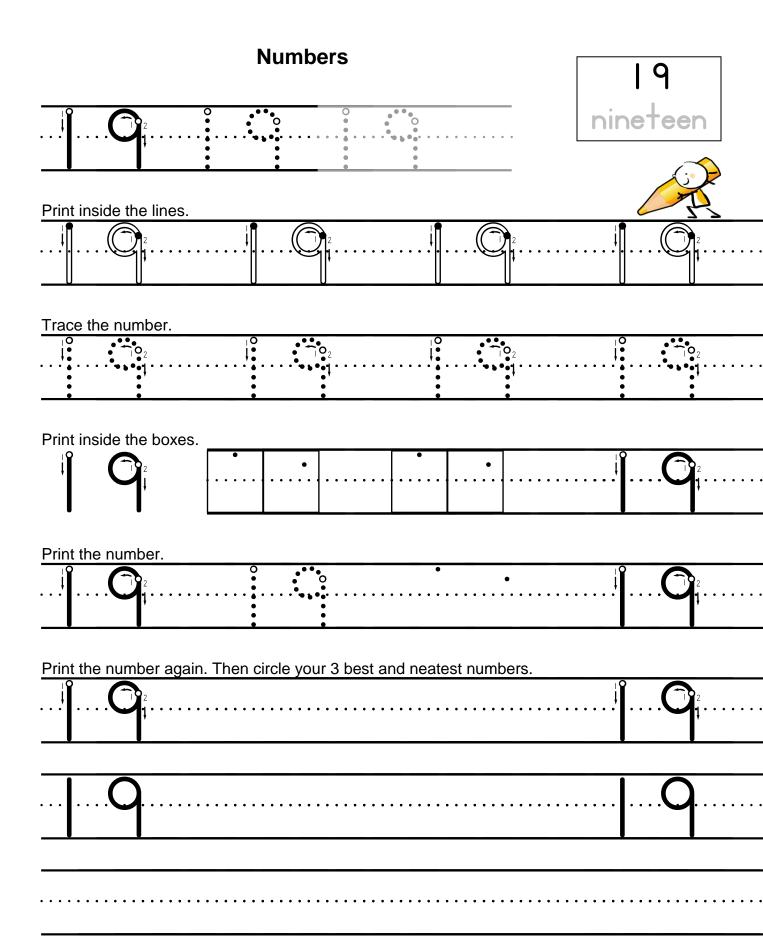
seventeen | 7

seventeen

Print inside the lines. Trace the word. Print inside the boxes. Print the word. Print the word again. Then circle your 3 best and neatest words







		Words					
2	}			ı	ninete	en	
nine	een				1 1		
Print inside the lines.	•		2	ı			
						<u></u>	•••
Trace the word.				.0			
	0 - 0 - 2	a		12 0	- 6 - 6 z	2	•••
Print inside the boxes	S.						
	}	•	•	•	• •	<u> </u>	•••
Print the word.							
	l een		•••••	•	•	••••	•••
Print the word again.	Then circle your 3 b	est and neates	st words.				
	l een			• • • • • •		•••••	•••
•							
nine	teen	•••••	• • • • • • • • •	• • • • • •	•••••		•••